

EMERGENCY LIGHTING

USA QuickShip program





We light your world™

DBEL-ACEM-HL

americanlite.

Decorative Outdoor LED AC/Emergency Unit

STANDARD

OPTIONAL











ILLUMINATION

- Long life, efficient, ultra bright white LED.
- 12W (2 LEDs x 6.0 watt) per unit.
- Mirror-bright reflector and prismatic polycarbonate refractor.
- Can be used as a Normally-ON or Normally-OFF light as well as on a switched circuit.
- Dissipates 1286 lumens in AC mode and 350 lumens in EM mode.

ELECTRICAL

- Universal 120-277VAC voltage.
- Charge rate/power "ON" LED indicator light and push-to-test switch for mandated code compliance testing.
- 4.8V long life, maintenance-free, rechargeable NiCd battery.
- Internal solid-state transfer switch automatically connects the internal battery to LED board for minimum 90-minute emergency illumination.
- Fully automatic solid-state, two rate charger initiates battery charging to recharge a discharged battery in 24 hours.
- Self-diagnostic test feature continually diagnoses units performance and tests system to ensure reliable operation and to meet electrical and life safety codes.
- Photocell sensor included as a standard for use as dusk-todawn light.
- Field-selectable wiring allows for AC operation of unit to be controlled using a wall-switch or a photocell or any other switching mechanism.

MOUNTING

- Surface mount via easy connect back plate that fits most standard size junction boxes.
- Universal K/O pattern on back plate for wall mount.
- Threaded opening at the top of the enclosure for conduit mount.

HOUSING

- Decorative, Low Profile, architectural design.
- Die-cast aluminum housing.
- Durable powder-coated finishes in white, black, nickel and dark bronze.
- Sealed and gasketed.

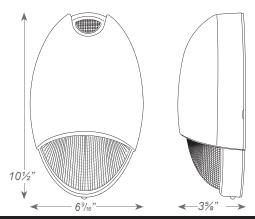
OPTIONS

CW: Optional internal heater for extreme cold temperature applications (-30°C - 50°C).

WARRANTY / LISTING

- Five year warranty on all electronics and housing. Battery pro rated for five years.
- Meets UL924, NFPA 101 Life Safety Code, NEC, OSHA, Local and State Codes.
- UL Listed for wet locations (0°C 50°C).

DIMENSIONS



Sample Part Number: DBEL-ACEM-HL-BR-SDT-PC

MODEL	HOU	ISING COLOR				OPTIONS		
DBEL-ACEM-HL	W	White	SDT	Self-Diagnostics (standard)	CW	Cold Weather	PC	Photocell Sensor (standard)
	В	Black						
	BR	Dark Bronze						
	Ν	Nickel						2



LED Decorative Emergency Unit

STANDARD OPTIONAL LISTED DAMP DAMP DAMP

ILLUMINATION

- Long lasting, efficient, ultra bright white LED lamp heads.
- 1.0 watt (1 LED x 1.0 watt) per head.
- Unique all inclusive lamp, reflector and lens assembly.
- Adjustable LED lamp heads provide up to 50-ft centerto-center spacing with 3-ft path of egress at 12-ft mounting height.

ELECTRICAL

- Universal 120-277 voltage.
- Charge rate/power "ON" LED indicator light and push-to-test switch for mandated code compliance testing.
- 4.8V maintenance-free, rechargeable nickel metal hydride battery.
- Internal solid-state transfer switch automatically connects the internal battery to LED lamp heads for minimum 90-minute emergency illumination.
- Fully automatic solid-state, two rate charger initiates battery charging to recharge a discharged battery in 24 hours.

MOUNTING

- Universal knockout pattern on back plate for surface mount.
- Suitable for wall mount.
- Knockout for conduit applications.

HOUSING

 Injection-molded, engineering grade, 5VA flame retardant, high-impact resistant, thermoplastic in white or black finish.



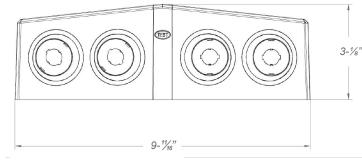
OPTIONS

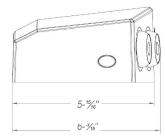
 SDT: Self-diagnostic feature performs monthly, biannual, and annual tests to ensure reliable operation and meets electrical and life safety codes.

WARRANTY / LISTING

- Five year warranty on all electronics and housing. Batteries pro rated for five years.
- UL Listed for damp locations (10°C 50°C).
- Meets UL924, NFPA 101 Life Safety Code, NEC, OSHA, Local and State Codes.

DIMENSIONS





Sample Part Number: **DEMWSDT**

ORDERING INFORMATION	MODEL	HOUSIN	G COLOR		OPTIONS
	DEM	W	White	SDT	Self-Diagnostics
		В	Black		

ELECTRICAL INFORMATION

MODEL	INPUT VOLTAGE (V)	INPUT CURRENT (A)	INPUT POWER (W)	
DEM	120-277	0.03	2.0	
DEMSDT	120-277	0.03	2.5	

LED Reduced Profile Thermoplastic Emergency Unit

STANDARD













ILLUMINATION

- Long lasting, efficient, ultra bright white LED lamp heads.
- 1.5 watt (3 LEDs x 0.50 watt) per head.
- Unique all-inclusive lamp, reflector and lens assembly.
- Adjustable LED lamp heads provide up to 30-ft center-tocenter spacing with 3-ft path of egress at 10-ft mounting height.

ELECTRICAL

- Dual 120/277 voltage.
- Charge rate/power "ON" LED indicator light and push-to-test switch for mandated code compliance testing.
- 3.6V long life, maintenance-free, rechargeable NiCd battery.
- Internal solid-state transfer switch automatically connects the internal battery to LED lamp heads for minimum 90-minute emergency illumination.
- Fully automatic solid-state, two rate charger initiates battery charging to recharge a discharged battery in 24 hours.

MOUNTING

- Universal knockout pattern on back plate for surface mount.
- Suitable for wall or ceiling mount.
- Knockout for conduit applications.

HOUSING

 Injection-molded, engineering grade, 5VA flame retardant, high-impact resistant, thermoplastic in white or black finish.



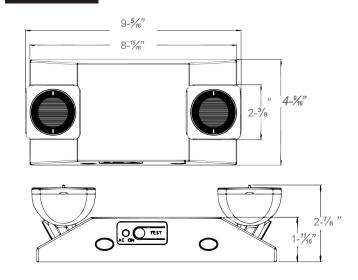
OPTIONS

- RC: Remote capacity of 2.5 watts.
- SDT: Self-diagnostic feature performs monthly, biannual, and annual tests to ensure reliable operation and meet electrical and life safety codes.

WARRANTY / LISTING

- Five year warranty on all electronics and housing. Batteries pro rated for five years.
- UL listed for damp locations (0°C 50°C).
- Meets UL924, NFPA 101 Life Safety Code, NEC, OSHA, Local and State Codes.
- Certified to CEC under title 20 regulations.

DIMENSIONS



ORDERING INFORMATION	MODEL	HOUSIN	G COLOR		OPTIONS	Sample Part Number: EMWRC
	EM	W	White	RC	Remote capacity	_
		В	Black	SDT	Self-Diagnostics	

LED High Performance Emergency Thermoplastic Unit

STANDARD







ILLUMINATION

- Ultra-bright, energy efficient, long-life White LED adjustable lamp heads provide up to 100-ft center-tocenter spacing with a 3-ft path of egress at 7-1/2-ft mounting height.
- High performance chrome-plated metallized reflector and plastic lens.
- 12.0 watt (12 LEDs x 1.0 watt) per head.

ELECTRICAL

- Universal 120-277 voltage.
- Unique bi-color LED indicator light alerts occupant on battery condition (Green-normal, Red-check battery).
- Charge rate/power "ON" LED indicator light and push-to-test switch for mandated code compliance testing.
- 9.6V long-life, maintenance-free, rechargeable lithium iron phosphate battery.
- · Remote capacity of 3.0 watts standard.
- Fully automatic solid-state, two rate charger initiates battery charging to recharge a discharged battery in 24 hours.

MOUNTING

- Universal knockout pattern on back plate for surface mount.
- Knockouts provided for conduit feed applications.
- Suitable for wall or ceiling mount.

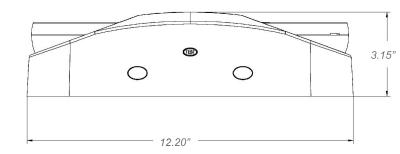
HOUSING

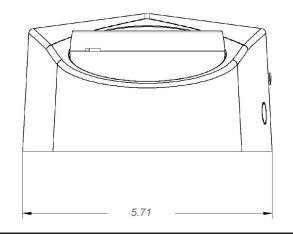
 Injection-molded, engineering grade, 5VA flame retardant, high-impact resistant, thermoplastic in white or black finish.

WARRANTY / LISTING

- Five-year warranty on all electronics and housing. Battery prorated for five years.
- Meets UL924, NFPA 101, Life Safety Code, NEC, OSHA, Local and State Codes.
- UL Listed for damp locations (0°C 50°C).

DIMENSIONS





Sample Part Number: HPEMW

MODEL	HOUSING	G COLOR
HPEM	W	White
	В	Black

LED Recessed Emergency Unit



ILLUMINATION

- Ultra-bright, energy efficient, long-life white LED lamp heads.
- 1.0 watt (1 LED x 1.0 watt) per head.
- Unique all-inclusive lamp, reflector, and lens assembly.
- Adjustable LED lamp heads provide up to 50-ft center-tocenter spacing with a 3-ft path of egress at 12-ft mounting height.

ELECTRICAL

- Universal 120-277 voltage.
- Unique bi-color LED indicator light alerts occupant on battery condition (Green-normal, Red-check battery).
- Charge rate/power "ON" LED indicator light and push-to-test switch for mandated code compliance testing.
- 4.8V long-life, maintenance-free, rechargeable nickel metal hydride battery.
- Internal solid-state transfer switch automatically connects the internal battery to LED lamp heads for minimum 90minute emergency illumination.
- Fully automatic solid-state, two rate charger initiates battery charging to recharge a discharged battery in 24 hours.

MOUNTING

 Bar hangers included are compatible with drywall or drop ceiling mount installations

HOUSING

- Injection-molded, engineering grade, 5VA flame retardant, impact-resistant, thermoplastic in white or black finish.
- Injection-molded, engineering grade, 5VA flame retardant, thermoplastic oval and rectangle trim plates in white or black finish included.

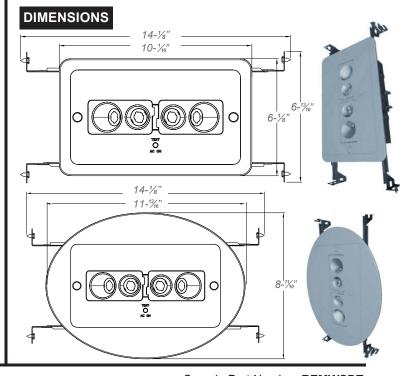


OPTIONS

SDT: Self-diagnostic feature performs monthly, biannual, and annual tests to ensure reliable operation and meets electrical and life safety codes.

WARRANTY / LISTING

- Five-year warranty on all electronics and housing. Battery pro rated for five years.
- Meets UL924, NFPA 101 Life Safety Code, NEC, OSHA, Local and State Codes.
- UL Listed for damp locations.(10°C 50°C)



Sample Part Number: REMWSDT

MODEL	HOUSING COLOR		ОРТ	TIONS
REM	W	White	SDT	Self-Diagnostics
	В	Black		

LED Low Profile, Thermoplastic Emergency Light

STANDARD









ILLUMINATION

- Adjustable long lasting, efficient, ultra bright white LED lamp heads.
- One, 0.5W white LED per lamp head.
- Unique all-inclusive lamp, reflector and lens assembly.

ELECTRICAL

- Dual 120/277 voltage standard. Optional dual 120/230 voltage available.
- Unique bi-color LED indicator light alerts occupant on battery condition (Green-normal, Red-check battery).
- 3.6V long life, maintenance-free, rechargeable Ni-Cd
- Internal solid-state transfer switch automatically connects the internal battery to LED lamp heads for minimum 90-minute emergency illumination.
- Fully automatic solid-state, two rate charger initiates battery charging to recharge a discharged battery in 24 hours.

MOUNTING

- Surface mount back plate fits most standard size junction boxes and snaps into place.
- Suitable for wall or ceiling mount.

HOUSING

Injection-molded, engineering grade, 5VA flame retardant, high-impact resistant, thermoplastic in white or black finish.

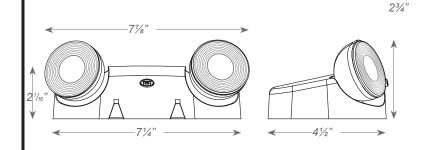
OPTIONS

- SPV: UL Listed for special voltage option.
- HL: Provides increased center-to-center spacing (2.0W per head).

WARRANTY / LISTING

- One year warranty on all electronics and housing.
- UL Listed for damp locations (0°C 30°C).
- Meets UL924, NFPA 101 Life Safety Code, NEC, OSHA, Local and State Codes.

DIMENSIONS



Sample Part Number: E-1

	MODEL	HOUSING COLOR			OPTIONS
NOTES:	E-1	Blank	White	RC	Remote Capacity
-HL and -RC options cannot be combined. 0.5W of remote capacity available standard with -HL option		В	Black	SPV HL	120/230 Volt 50/60Hz High Lumen LED*

LED Emergency Unit

STANDARD

OPTIONAL















ILLUMINATION

- Long lasting, efficient, ultra bright white LED lamp heads.
- 1W (8 LEDs x 0.125 watt) per head.
- High performance chrome-plated metallized reflector and plastic lens for optimal light distribution.
- Adjustable LED lamp heads provide optimal center-to-center spacing. High-lumen option available for increased centerto-center spacing.

ELECTRICAL

- Dual 120/277 voltage standard. Optional 120/347V (for Canada) and multi-tap 208/220/240 voltage available.
- Charge rate/power "ON" LED indicator light and push-to-test switch for mandated code compliance testing.
- 3.6V long life, maintenance-free, rechargeable NiCd battery.
- Internal solid-state transfer switch automatically connects the internal battery to LED lamp heads for minimum 90-minute emergency illumination.
- Fully automatic solid-state, two rate charger initiates battery charging to recharge a discharged battery in 24 hours.

MOUNTING

- Surface mount via easy connect back plate, which fits most standard junction boxes and snaps into place making internal electrical connections.
- Top and side knockout for conduit applications.
- Suitable for wall or ceiling mount.

HOUSING

Injection-molded, engineering grade, 5VA flame retardant, high-impact resistant, thermoplastic in white or black finish.

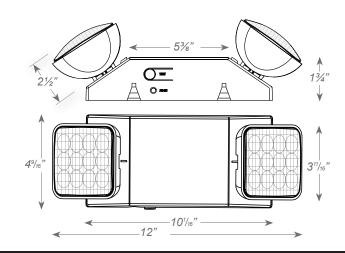
OPTIONS

- SDT: Self-diagnostic feature performs monthly, biannual, and annual tests to ensure reliable operation and meet electrical and life safety codes.
- HL: 12-LEDs per head provide increased center-to-center spacing.
- SPV: UL Listed for special voltage option.
- CSA: Tested to meet requirements of CSA C22.2 No. 141.10 standard for emergency lighting equipment.

WARRANTY / LISTING

- Five year warranty on all electronics and housing. Batteries pro rated for five years.
- UL (standard)/CSA (optional) listed for damp locations $(0^{\circ}C - 50^{\circ}C)$.
- Meets UL924, NFPA 101 Life Safety Code, NEC, OSHA, Local and State Codes.

DIMENSIONS



ORDERING INFORMATION	MODEL	HOUSING COLOR			OPTIONS	Sample Part Number: LEDR-1
	LEDR-1	Blank	White	SDT	Self-diagnostics	
		В	Black	SPV	208/220/240 Volt, 50/60Hz ¹	
				HL	High-Lumen	
1. Not available with SDT options.				CSA	120/347V, 60Hz	
				USA	Assembled in USA under the U	L "split-inspection" process

LEDR-5HO

americanlite.

Remote Capable LED Emergency Unit

STANDARD

OPTIONAL















ILLUMINATION

- Long lasting, efficient, ultra bright white LED lamp heads.
- 1W (8 LEDs x 0.125) per head.
- High performance chrome-plated metallized reflector and plastic lens for optimal light distribution.
- Adjustable LED lamp heads provides optimal center-tocenter spacing. High-lumen option available for increased center-to-center spacing.

ELECTRICAL

- Dual 120/277 voltage standard. Optional 120/347V (for Canada) and multi-tap 208/220/240 voltage available.
- Remote capacity standard.
- Charge rate/power "ON" LED indicator light and push-to-test switch for mandated code compliance testing.
- 3.6V long life, maintenance-free, rechargeable NiCd battery.
- Internal solid-state transfer switch automatically connects the internal battery to LED lamp heads for minimum 90-minute emergency illumination.
- Fully automatic solid-state, two rate charger initiates battery charging to recharge a discharged battery in 24 hours.

MOUNTING

- Surface mount via easy connect back plate, which fits most standard junction boxes and snaps into place making internal electrical connections.
- Top and side knockout for conduit applications.
- Suitable for wall or ceiling mount.

HOUSING

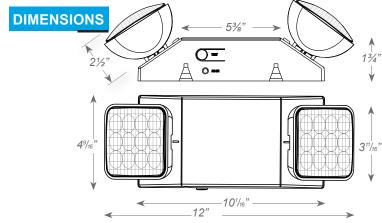
Injection-molded, engineering grade, 5VA flame retardant, high-impact resistant, thermoplastic in white or black finish.

OPTIONS

- SDT: Self-diagnostic feature performs monthly, biannual, and annual tests to ensure reliable operation and meet electrical and life safety codes.
- HL: 12-LEDs per head provide increased center-to-center spacing.
- SPV: UL Listed for special voltage option.
- CSA: Tested to meet requirements of CSA C22.2 No. 141.10 standard for emergency lighting equipment.

WARRANTY / LISTING

- Five year warranty on all electronics and housing. Battery pro rated for five years.
- Meets UL924, NFPA 101 Life Safety Code, NEC, OSHA, Local and State Codes.
- UL (standard)/CSA (optional) listed for damp locations (0°C 50°C).



ORDERING INFORMATION		Sample Part Number: I	EDR5HO			
	MODEL	HOUSING COLOR			OPTIONS	,
	LEDR5HO	BLANK	White	SDT	Self-Diagnostics	
		В	Black	HL	High-Lumen	
¹ Not available with SDT options.				SPV	208/220/240 volt, 50/60 Hz ¹	
				CSA	120/347V, 60Hz	٥

9

LEDRX-5HL

americanlite.

High Lumen LED Emergency Unit

STANDARD









ILLUMINATION

- Long lasting, efficient ultra bright white LED lamp heads.
- 1.7W (8 LEDs x 0.2125) per head.
- High performance chrome-plated metallized reflector and plastic lens for optimal light distribution.
- Adjustable LED lamp heads provides optimal center-tocenter spacing.

ELECTRICAL

- Dual 120/277 voltage standard.
- Charge rate/power "ON" LED indicator light and push-to-test switch for mandated code compliance testing.
- 3.6V long life, maintenance-free, rechargeable NiCd battery.
- Internal solid-state transfer switch automatically connects the internal battery to LED lamp heads for minimum 90-minute emergency illumination.
- Fully automatic solid-state, two rate charger initiates battery charging to recharge a discharged battery in 24 hours.

MOUNTING

- Surface mount via quick-connect back plate fits most standard size junction boxes and snaps into place to make internal electrical connections.
- Top and side knockout for conduit applications.
- Suitable for wall or ceiling mount.

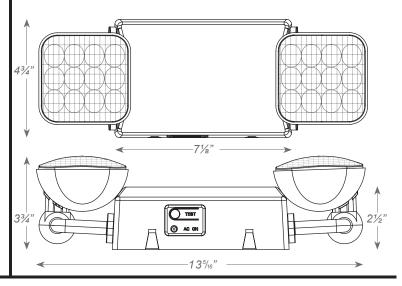
HOUSING

 Injection-molded, engineering grade, 5VA flame retardant, high-impact resistant, thermoplastic in white or black finish.

WARRANTY / LISTING

- Five year warranty on all electronics and housing. Battery pro rated for five years.
- Meets UL924, NFPA 101 Life Safety Code, NEC, OSHA, Local and State Codes.
- UL Listed for damp locations. (0°C 50°C)

DIMENSIONS



Sample Part Number: LEDRX-5HL

ORDERING INFORMATION

Special voltage options available. Check with your Americanlite Lighting representative.

MODEL	HOUSING	COLOR
LEDRX-5HL	Blank	White
	В	Black

Adjustable Optics LED Emergency Unit

STANDARD







ILLUMINATION

- Long life, efficient, ultra bright white LED lamp heads.
- 1W (8 LEDs x 0.125W) per head.
- High performance, chrome-plated metallized reflector and plastic lens for optimal light distribution.
- Two adjustable LED lamp heads provide optimal center-tocenter spacing.

ELECTRICAL

- Dual 120/277 voltage standard. Optional multi-tap 208/220/240 voltage available.
- Charge rate/power "ON" LED indicator light and push-to-test switch for mandated code compliance testing.
- 3.6V long life, maintenance-free, rechargeable NiCd battery.
- Internal solid-state transfer switch automatically connects the internal battery to LED lamp heads for minimum 90-minute emergency illumination.
- Fully automatic solid-state, two rate charger initiates battery charging to recharge a discharged battery in 24 hours.

MOUNTING

- Surface mount via easy connect back plate, which fits most standard junction boxes and snaps into place making internal electrical connections.
- Top and side knockout for conduit applications.
- Suitable for wall or ceiling mount.



HOUSING

 Injection-molded, engineering grade, 5VA flame retardant, high-impact resistant, thermoplastic in white or black finish.

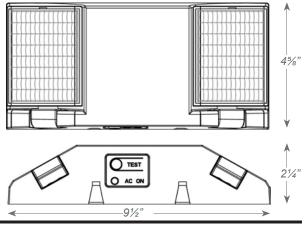
OPTIONS

SPV: UL Listed for special voltage option.

WARRANTY / LISTING

- Five year warranty on all electronics and housing. Battery pro rated for five years.
- Meets UL924, NFPA 101 Life Safety Code, NEC, OSHA, Local and State Codes.
- UL Listed for damp locations (0°C 50°C).

DIMENSIONS



Sample Part Number: LEDR-2

MODEL	HOUSING COLOR		OPTIONS			
LEDR-2	Blank	White	SPV	208/220/240 Volt, 50/60Hz		
	В	Black				

Indoor High Performance MR16 LFD Remote Head



ILLUMINATION

- Long lasting, efficient ultra bright white LED lamp heads.
- Adjustable 3.3W lamp heads increase center-to-center spacing.

ELECTRICAL

 Powered from low voltage power source with low voltage wiring (not provided).

MOUNTING

- Universal mounting base plate included with mounting hardware.
- Distance of maximum run is determined by system voltage, wire gauge and total maximum wattage on the run.
- Suitable for wall or ceiling mount.

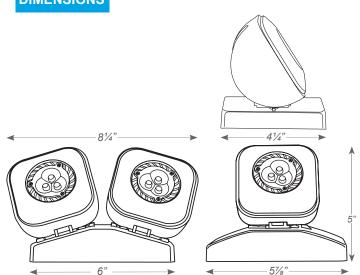
HOUSING

 Injection-molded, engineering grade, 5VA flame retardant, high-impact resistant, thermoplastic in white or black finish.

WARRANTY / LISTING

- Five year warranty.
- Meets UL924, NFPA 101 Life Safety Code, NEC, OSHA, Local and State Codes.

DIMENSIONS



FIXTURE COMPATIBILITY

Reference individual unit equipment specification sheets for remote load capacity availability.

LIGHTING MODEL TYPE								
LEDTFX-2	R-5HO	TFX-2	EZXTE-RC					
LEDCADXR R-16-HO		NYDXR	CLPU-RC					
RMR-16-65/125 DXR		CXTEU-RC	CALEDCXTE					
	LEDCXTEU-RC	LEDR5-HO						

ORDERING INFORMATION

Sample Part Number: RH16LED-1-MV

MODEL	No. of HEADS		No. of HEADS COLOR			VOLTAGE
RH16LED	1	Single Head	Blank	White	MV	For use with 3.6V, 6V, 9.6V
	2 D	Double Head	В	Black		or 12V batteries

Wet Location Semi-Recessed MR-16 Emergency Unit

STANDARD

OPTIONAL

















ILLUMINATION

- Two fully adjustable semi-recessed, round MR16 lamp heads for optimal light distribution
- Ultra-bright, energy efficient, long-life White LED lamps provide up to 76-ft center-to-center spacing with 3-ft path of egress at 7.5-ft mounting height.

ELECTRICAL

- Dual 120/277 voltage.
- Charge rate/power "ON" LED indicator light and push-to-test switch for mandated code compliance testing.
- LVD (low voltage disconnect) prevents battery from deep discharge.
- 6V maintenance-free, rechargeable sealed lead acid battery.
- Internal solid-state transfer switch automatically connects the internal battery to lamp heads for minimum 90-minute emergency illumination.
- Fully automatic solid-state, two rate charger initiates battery charging to recharge a discharged battery in 24 hours.

MOUNTING

Wall mount via knockouts on the back of the housing.

HOUSING

ORDERING INFORMATION

- Injection-molded, engineering grade, 5VA flame retardant, highimpact resistant, thermoplastic in gray or black finish.
- Fully gasketed clear polycarbonate cover offers protection against wet, non-hazardous dust, corrosive atmospheres and to water spray or splashing water locations.

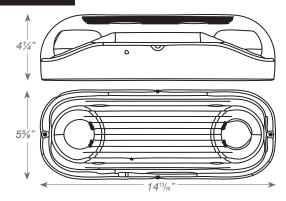
OPTIONS

- CW: Optional internal heater and battery blanket for extreme cold temperature applications, (-25°C - 40°C).
- USA: Substantial transformation assembly in the U.S. complies with "Assembled in the USA" under the Buy American Act.
- SDT: Self-diagnostic feature performs monthly, biannual, and annual tests to ensure reliable operation and meets electrical and life safety codes.
- CEC: Certified to CEC under Title 20 Regulations

WARRANTY / LISTING

- Five year warranty on all electronics and housing. Battery prorated for two years.
- Meets UL924, NFPA 101 Life Safety Code, NEC, OSHA, Local and State Codes.
- UL Listed for wet locations (20°C 40°C).

DIMENSIONS



Sample Part Number: RMR-16-WP-PLED

MODEL	HOUSING COLOR					LAMP		OPTIONS
RMR-16	(blank) B	Gray Black	WP	Wet Location	PLED	7.0W High Lumen White LED Lamps standard	CW USA SDT CEC	Internal heater with battery blanket Assembled in USA Self-Diagnostics Certified to CEC under Title 20 Regulations

Semi-Recessed MR-16 Emergency Unit

Emergency Unit













ILLUMINATION

- Two fully adjustable semi-recessed, round MR16 lamp heads for optimal light distribution
- Ultra-bright, energy efficient, long-life White LED lamps provide up to 76-ft center-to-center spacing with 3-ft path of egress at 7.5-ft mounting height.

ELECTRICAL

- Dual 120/277 voltage.
- Charge rate/power "ON" LED indicator light and push-to-test switch for mandated code compliance testing.
- LVD (low voltage disconnect) prevents battery from deep discharge.
- 6V maintenance-free, rechargeable sealed lead acid battery.
- Internal solid-state transfer switch automatically connects the internal battery to lamp heads for minimum 90-minute emergency illumination.
- Fully automatic solid-state, two rate charger initiates battery charging to recharge a discharged battery in 24 hours.

MOUNTING

- Universal knockout pattern on the backplate for wall mount.
 Snaps into place making internal electrical connections.
- Knockout for conduit applications.

HOUSING

 Injection-molded, engineering grade, 5VA flame retardant, high-impact resistant, thermoplastic in white or black finish.



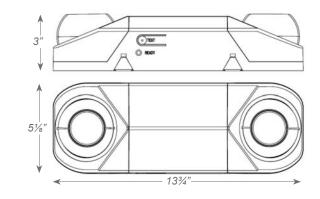
OPTIONS

 USA: Substantial transformation assembly in the U.S. complies with "Assembled in the USA" under the Buy American Act.

WARRANTY / LISTING

- Five year warranty on all electronics and housing. Battery prorated for two years.
- Meets UL924, NFPA 101 Life Safety Code, NEC, OSHA, Local and State Codes.
- UL Listed for damp locations (20°C 40°C).

DIMENSIONS



ORDERING INFORMATION

 MODEL
 HOUSING COLOR
 LAMP
 OPTIONS

 RMR-16
 (blank)
 White
 PLED
 7.0W High Lumen White
 USA
 Assembled in USA

 B
 Black
 LED Lamps standard

Sample Part Number: RMR-16-PLED

Remote Capable MR-16 Emergency Unit



OPTIONAL







ILLUMINATION

- Two fully adjustable ultra bright, round, 12W, MR-16 halogen lamp heads standard.
- Optional 3.3W white LED lamp heads.

ELECTRICAL

- Offers 26W of remote capacity (6V/12V DC output) when using standard 12W halogen lamps and 43W of remote capacity (6V/12V DC output) when using optional 3.3W LED lamps.
- Dual 120/277 voltage.
- Charge rate/power "ON" LED indicator light and push-to-test switch for mandated code compliance testing.
- LVD (low voltage disconnect) prevents battery from deep discharge.
- 6V maintenance-free, rechargeable sealed lead acid battery.
- Internal solid-state transfer switch automatically connects the internal battery to lamp heads for minimum 90-minute emergency illumination.
- Fully automatic solid-state, two rate charger initiates battery charging to recharge a discharged battery in 24 hours.

MOUNTING

- Surface mount via easy connect back plate, which fits most standard junction boxes and snaps into place making internal electrical connections.
- Conduit mount knockout on top of housing and backplate.
- Suitable for wall mount.



 Injection-molded, engineering grade, 5VA flame retardant, high-impact resistant, thermoplastic in white or black finish.

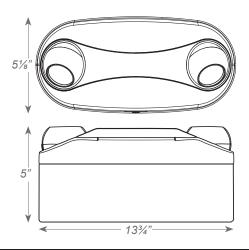
OPTIONS

LED: 3.3W high performance MR-16 base LED lamps.

WARRANTY / LISTING

- Five year warranty on all electronics and housing. Battery pro rated for two years.
- Meets UL924, NFPA 101 Life Safety Code, NEC, OSHA, Local and State Codes.
- UL Listed for damp locations (20°C 40°C).

DIMENSIONS



Sample Part Number: RMR-16-65

ORDERING INFORMATION

Special Voltage options available. Check with your Americanlite Lighting representative.

MODEL	HOUSIN	G COLOR		OPTIONS
RMR-16-65 (6 Volt)	Blank	White	LED	3.3W High Lumen White LED Lamp
RMR-16-125 (12 Volt)	В	Black		

EMRL-1

americanlite.

Adjustable Recessed Emergency Down-light Unit

STANDARD





ILLUMINATION

- Adjustable ultra bright 8W bi-pin halogen lamp head.
- Sealed beam PAR36-type gimbal trim with smooth chromeplated metallized reflector and plastic lens offers optimal light distribution.

ELECTRICAL

- Dual 120/277 voltage.
- Charge rate/power "ON" LED indicator light and push-to-test switch for mandated code compliance testing.
- LVD (low voltage disconnect) prevents battery from deep discharge.
- 6V maintenance-free, rechargeable sealed lead acid battery.
- Internal solid-state transfer switch automatically connects the internal battery to lamp head for minimum 90-minute emergency illumination.
- Fully automatic solid-state, two rate charger initiates battery charging to recharge a discharged battery in 24 hours.

MOUNTING

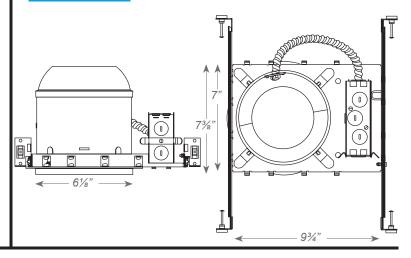
 Compatible with drop ceiling mount installations. Bar hangers included.

- · Steel mounting frame and housing.
- 6" recessed housing with mounting bar hangers.
- Impact-resistant thermoplastic adjustable gimbal trim.
- Junction box with ¾" knockouts for AC input.
- Trim securely attached to housing with spring clips.

WARRANTY / LISTING

- Five year warranty on all electronics and housing. Battery pro rated for two years.
- Meets UL924, NFPA 101 Life Safety Code, NEC, OSHA, Local and State Codes.
- UL Listed for damp locations.

DIMENSIONS



ORDERING INFORMATION

MODEL	HOUS	SING COLOR	
EMRL-1	WHT	White	GIMBAL
	BLK	Black	

Sample Part Number: EMRL-1-WHT-GIMBAL

LEDR-7

americanlite.

Recessed LED Emergency Unit

STANDARD





ILLUMINATION

- Two fully adjustable 1.0W white LED lamp heads.
- High performance chrome-plated metal reflectors and plastic lens for optimal light distribution.

ELECTRICAL

- Dual 120/277 voltage.
- Charge rate/power "ON" LED indicator light and push-to-test switch for mandated code compliance testing.
- LVD (low voltage disconnect) prevents battery from deep discharge.
- 6V maintenance-free, rechargeable sealed lead acid battery.
- Internal solid-state transfer switch automatically connects the internal battery to lamp heads for minimum 90-minute emergency illumination.
- Fully automatic solid-state, two rate charger initiates battery charging to recharge a discharged battery in 24 hours.
- Remote capacity of 10W standard.

MOUNTING

- Bar hangers on the back box for recessed mount.
- Compatible with drop ceiling mount installations. Bar hangers included.

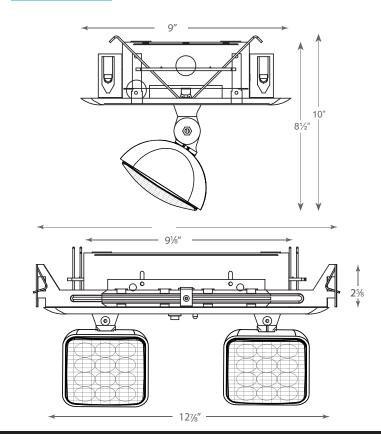
HOUSING

- Durable 20-gauge steel trim plate in white or black finish.
- Trim securely attached to housing with spring clips.



- Five year warranty on all electronics and housing. Battery pro rated for two years.
- Meets UL924, NFPA 101 Life Safety Code, NEC, OSHA, Local and State Codes.
- UL Listed for dry locations. (25°C)

DIMENSIONS



ORDERING INFORMATION

Special Voltage options available. Check with your Americanlite Lighting representative.

MODEL	HOUSIN	G COLOR
LEDR-7	Blank	White
	В	Black

Sample Part Number: LEDR-7

LEDSDXR627

americanlite.

Steel Housing LED Emergency Unit

STANDARD







ILLUMINATION

 Two, 6V, 1.0W adjustable square LED lamp heads in engineering grade, high-impact resistant, thermoplastic.

ELECTRICAL

- Dual 120V/277V.
- Charge rate/power "ON" LED indicator light and push-to-test switch for mandated code compliance testing.
- LVD (low voltage disconnect) prevents battery from deep discharge.
- 6V sealed lead acid, maintenance-free, rechargeable battery.
- Internal solid-state transfer switch automatically connects the internal battery to lamp heads for minimum 90-minute emergency illumination.
- Fully automatic solid-state, two rate charger initiates battery charging to recharge a discharged battery in 24 hours.
- Remote capacity of 25W standard.
- Runs up to 8 hours without remote heads.

MOUNTING

- Knockouts on the back for wall mount.
- Side and top knockouts for conduit feed applications.

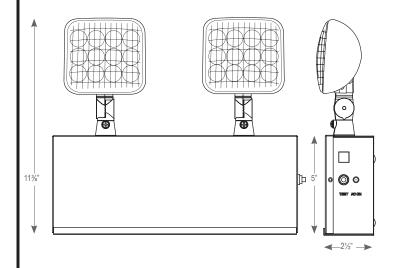
HOUSING

- Durable 20-gauge steel construction.
- White finish.



- Five year warranty on all electronics and housing. Battery pro rated for two years.
- UL Listed for damp locations (20°C 50°C) standard.
- Meets UL924, NFPA 101 Life Safety Code, NEC, OSHA, Local and State Codes.

DIMENSIONS



ORDERING INFORMATION

MODEL	VOLTAGE	WATTS (for 90 mins.)	HOUSING COLOR		
LEDSDXR627	6V	27	Blank	White	

Sample Part Number: LEDSDXR627

Chicago Approved Steel Recessed Emergency Unit

STANDARD









ILLUMINATION

Two, 6V/12V 12W adjustable bi-pin halogen lamp heads.

ELECTRICAL

- Dual 120V/277 voltage.
- Charge rate/power "ON" LED indicator light and push-to-test switch for mandated code compliance testing.
- LVD (low voltage disconnect) prevents battery from deep discharge.
- 6V sealed lead acid, maintenance-free, rechargeable battery.
- Internal solid-state transfer switch automatically connects the internal battery to lamp heads for minimum 120-minute emergency illumination.
- Fully automatic solid-state, two rate charger initiates battery charging to recharge a discharged battery in 24 hours.
- Remote capacity of 26W standard on 50W models.

MOUNTING

- Conveniently designed for use with T-bar grid ceilings.
- · Holes provided on enclosure for wire-suspension mount.

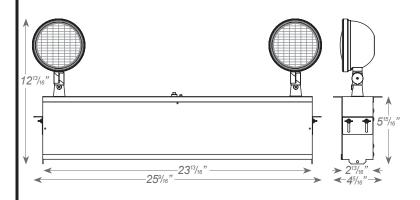
HOUSIN

- Durable 20-gauge steel construction.
- White or black finish.

WARRANTY / LISTING

- Five year warranty on all electronics and housing. Battery pro rated for two years.
- UL Listed for damp locations (20°C 50°C).
- Meets UL924, NFPA 101 Life Safety Code, NEC, OSHA, Local and State Codes.
- Meets city of Chicago requirements.

DIMENSIONS



ORDERING INFORMATION

MODEL	VOL	TAGE	WATTS (fo	or 120 mins.)	HOUSING COLOR		
CAR	6	6V	27	27 ¹	Blank	White	
	12	12V	50	50	В	Black	

Notes:

1. Available in 6V only

Sample Part Number: CAR-6-27

Chicago Approved Steel LED Emergency Unit

STANDARD









ILLUMINATION

- Two, 6V adjustable white LED lamp heads in metal housing and polycarbonate lens provide up to 60-ft center-to-center spacing with a 3-ft path of egress at 7-1/2-ft mounting height.
- 3.3W (3 LEDs x 1.1W) per head with a light output of 335 lumens

ELECTRICAL

- Dual 120/277 voltage.
- Unique bi-color LED indicator light alerts occupant on battery condition (Green-normal, Red-check battery).
- Charge rate/power "ON" LED indicator light and push-to-test switch for mandated code compliance testing.
- LVD (low voltage disconnect) prevents battery from deep discharge.
- 6V sealed lead acid, maintenance-free, rechargeable battery.
- Remote capacity of 5.4W standard.
- Internal solid-state transfer switch automatically connects the internal battery to the LED lamp heads for minimum 90-minute emergency illumination.
- Fully automatic solid-state, two rate charger initiates battery charging to recharge a discharged battery in 24 hours.

MOUNTING

- Universal knockout pattern on back for wall mount.
- Side and top knockouts for conduit feed applications.



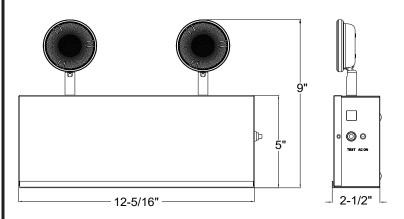
HOUSING

 Durable 20-gauge steel construction in White or black finish.

WARRANTY / LISTING

- Five year warranty on all electronics and housing. Battery pro rated for two years.
- UL Listed for damp locations (20°C 50°C).
- Meets UL924, NFPA 101 Life Safety Code, NEC, OSHA, Local and State Codes.
- Meets City of Chicago requirements.

DIMENSIONS



ORDERING INFORMATION

MODEL	HOUSING COLOR				
CAEM	W	White			
	В	Black			

Sample Part Number: CAEMW

LED Emergency Light

STANDARD











Fifteen energy-efficient, ultra bright LEDs per emergency lighting head!

ILLUMINATION

- Ultra bright, all white LED-more lumen output than standard incandescent model.
- 15 LEDs per head with lumen output equal to 9W incandescent.
- 1.5 watts per head.

ELECTRICAL

- Dual 120/277 voltage. 60Hz input
- Charge rate/power "ON" LED indicator light and push-to-test switch for mandated code compliance testing.
- Maintenance-free, rechargeable sealed nickel cadium battery.
- Internal solid-state transfer switch automatically connects the internal battery to lamp heads for minimum 90-minute emergency illumination.
- Fully automatic solid-state, two-rate charger initiates battery charging to recharge a discharged battery in 24 hours.
- · Brown out protection, low voltage disconnect.
- · Transfer/Charging Cirguitry (no relays or fuses).

MOUNTING

- Keyhole mounting knocksout on the rack for wall mounting.
- · Knockouts provided on top and sides for conduit entry.

HOUSING

- · Heavy 20-gauge steel construction.
- Durable white powder-coated finish.
- White or black finish
- Thermoplastic emergency lamp heads

OPTIONS

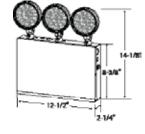
 Smaller unit offers remote capability for up to two heads, while the

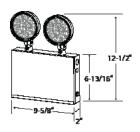
larger unit can accomodate up to five remote heads.

WARRANTY/LISTING

- Five Year Warranty on all electronics and housing. Battery pro-rated for two years.
- Meets UL924, NFPA 101 Life Safety Code, NEC, OSHA, Local and State Codes.
- UL listed for damp locations.

DIMENSIONS





Sample Part Number: DXR-LED-B-2-HO

ORDERING INFORMATION

Special Voltage options available.

Model	Housi	ing Color	/	No. of Heads	Opti	ons
DXR-LED	W	White	2	2 LED Heads	НО	Remote Capability
	В	Black	3	3 LED Heads		

Remote Capable Incandescent Emergency Unit

STANDARD | OPTIONAL







ILLUMINATION

 Adjustable, glare-free PAR-Type lamp heads with 7.2W (on 6V models) and 9/12W (on 12V models) incandescent lamps.

ELECTRICAL

- Dual 120/277 voltage.
- Charge rate/power "ON" LED indicator light and push-to-test switch for mandated code compliance testing.
- LVD (low voltage disconnect) prevents battery from deep discharge.
- 6V maintenance-free, rechargeable sealed lead acid battery.
- Internal solid-state transfer switch automatically connects the internal battery to lamp heads for minimum 90-minute emergency illumination.
- Fully automatic solid-state, two rate charger initiates battery charging to recharge a discharged battery in 24 hours.

MOUNTING

- Knockouts on the back for wall mount.
- Side and top knockouts for conduit feed applications.

HOUSING

 Injection-molded, engineering grade, 5VA flame retardant, high-impact thermoplastic construction.



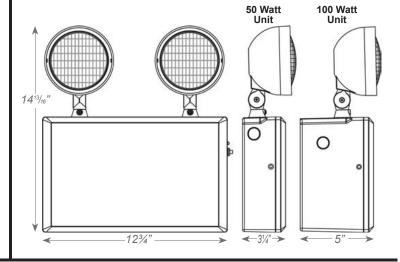
OPTIONS

- HTR: Optional internal heater for cold temperature applications.
- USA: Substantial transformation assembly in the U.S. complies with "Assembled in the USA" under the Buy American Act.

WARRANTY / LISTING

- Five year warranty on all electronics and housing. Battery pro rated for two years.
- Meets UL924, NFPA 101 Life Safety Code, NEC, OSHA, Local and State Codes.
- UL Listed for dry locations (25°C).

DIMENSIONS



ORDERING INFORMATION

Special Voltage options available. Check with your Americanlite Lighting representative.

¹ Available with 50W units only.

² Available with 12V units only.

MODEL	VOLTAGE		CAPACITY		OPTIONS		
DXR	6	6 Volts	5	50 Watt	HTR	Internal Heater ¹	
	12	12 Volts	10	100 Watt	20SB	12V20W Sealed Beam Halogen ²	
					USA	Assembled in USA	

Sample Part Number: DXR-12-10

NYDXR

americanlite.

New York City Approved **Emergency Unit**

STANDARD



ILLUMINATION

- Adjustable, glare-free PAR-Type lamp heads with 9W (on 6V models) and 12W (on 12V models) incandescent lamps.
- Field installable third lamp head included with the 27W and 50W models.

ELECTRICAL

- Dual 120/277 voltage.
- Remote capacity of 14W standard on the 12V model.
- Charge rate/power "ON" LED indicator light and push-to-test switch for mandated code compliance testing.
- LVD (low voltage disconnect) prevents battery from deep discharge.
- 6V maintenance-free, rechargeable sealed lead acid battery.
- Internal solid-state transfer switch automatically connects the internal battery to lamp heads for minimum 90-minute emergency illumination.
- Fully automatic solid-state, two rate charger initiates battery charging to recharge a discharged battery in 24 hours.

MOUNTING

- Knockouts on the back for wall mount.
- Side and top knockouts for conduit feed applications.



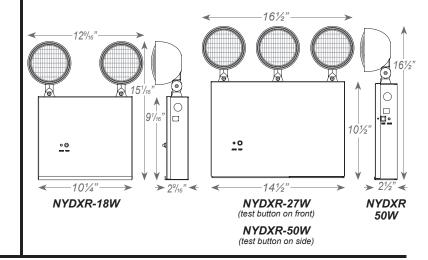
HOUSING

- Durable powder-coated 20-gauge steel construction in white or black finish.
- Injection-molded engineering grade high-impact thermoplastic heads.

WARRANTY / LISTING

- Five year warranty on all electronics and housing. Battery pro rated for two years.
- Meets UL924, NFPA 101 Life Safety Code, NEC, OSHA, Local and State Codes.
- UL Listed for dry locations (25°C).

DIMENSIONS



Sample Part Number: NYDXR-6-2-18-9

ORDERING INFORMATION

VOLTAGE No. of HEADS **UNIT WATTS** COLOR LAMP WATTS MODEL 6 Volt 2 Heads 18 Watts 1 9 Watts 1 White NYDXR 6 Blank ¹ Available in 6V units only. 12 Watts 2 12 12 Volt 3 3 Heads 27 27 Watts 1 12 В Black ² Available in 12V units only. 50 Watts 2 50

23

LEDTFX-2

americanlite.

Wet Location Remote Capable LED Emergency Unit

STANDARD









ILLUMINATION

- Sealed and gasketed weather proof lamp heads with high performance chrome-plated metallized reflector and tempered glass lenses for optimal light distribution.
- Long lasting efficient ultra bright white LED lamp heads.
- 1.875W (15 LEDs x 0.125) per head.

ELECTRICAL

- Dual 120/277 voltage.
- Charge rate/power "ON" LED indicator light and push-to-test switch for mandated code compliance testing.
- 9.6V long life, maintenance-free, rechargeable NiCd battery.
- Internal solid-state transfer switch automatically connects the internal battery to LED lamp heads for minimum 90-minute emergency illumination.
- Fully automatic solid-state, two rate charger initiates battery charging to recharge a discharged battery in 24 hours.
- Remote capacity of 3.7W standard in operating temperatures of 0°C – 50°C.

MOUNTING

External mounting brackets for simplified wall mounting.

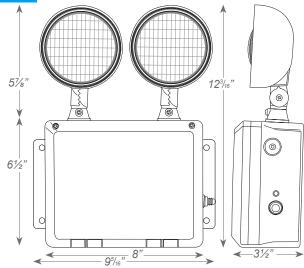
HOUSING

- Corrosion-resistant 5VA flame retardant UV-stabilized polycarbonate in gray or black finish.
- Sealed and gasketed housing with hinged cover.
- Sealed test switch.

WARRANTY / LISTING

- Five year warranty on all electronics and housing. Battery pro rated for five years.
- Meets UL924, NFPA 101 Life Safety Code, NEC, OSHA, Local and State Codes.
- UL Listed for wet locations (-20°C 50°C).

DIMENSIONS



ORDERING INFORMATION

Special Voltage options available. Check with your Americanlite Lighting representative.

MODEL	HOUSING COLOR				
LEDTFX-2	Blank	Gray			
	В	Black			

Sample Part Number: LEDTFX-2

LED NEMA4X/NSF **Emergency Unit**

STANDARD

OPTIONAL



















ILLUMINATION

Two fully adjustable, ultra bright 3.3 watt high performance MR-16 base LED lamp heads for optimized center-to-center spacing.

ELECTRICAL

- Dual 120/277 voltage.
- Unique bi-color LED indicator light alerts occupant on battery condition (Green-normal, Red-check-battery).
- Charge rate/power "ON" LED indicator light and magnetic test switch for mandated code compliance testing.
- 6V/12V maintenance-free, rechargeable NiCd battery (15W models).
- 6V/12V maintenance-free, rechargeable sealed lead acid battery (36W and 54W models).
- Offers 7.8W, 28.8W, 46.8W of remote capacity (6V/12V DC output) standard on the 15W, 36W and 54W models.
- Internal solid-state transfer switch automatically connects the internal battery to LED lamp heads for minimum 90-minute emergency illumination.
- Fully automatic solid-state, two-rate charger initiates battery charging to recharge a discharged battery in 24 hours (36 hours on the 54W model).

MOUNTING

- Universal knockout pattern on back provided with gasket for watertight seal for back mount.
- Suitable for wall mount.

HOUSING

- Housing is reinforced polycarbonate construction in white or black
- Corrosion-resistant enclosure with one piece, high-impact resistant, UV stabilized polycarbonate lens and molded gasket with stainless steel screws.
- Knockout's provided for conduit feed applications.

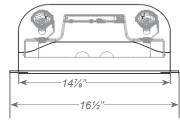
OPTIONS

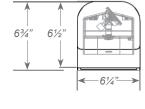
- SDT: Self-diagnostic feature performs monthly, biannual, and annual tests to ensure reliable operation and meets electrical and life safety codes.
- CW: Optional internal heater and battery blanket for extreme cold temperature applications (-25°C - 50°C).
- TP: Tamper-proof hardware helps discourage unauthorized access to the unit.

WARRANTY / LISTING

- Five year warranty on all electronics and housing. Batteries prorated for two (lead acid) / five (NiCd)
- Meets UL924, NFPA101 Life Safety Code, NEC, OSHA, Local and State Codes.
- IP66 rated for Ingress protection.
- NEMA4X rated.
- UL certified for use in food service operations.
- UL listed for wet locations (0°C 50°C on 15W and 10°C - 40°C on 36W / 54W models).

DIMENSIONS





Sample Part Number: INDEMR16615B

ORDERING INFORMATION

¹ Available only in 15W models.

HON									
	MODEL	BATTERY VOLTAGE		WATTAGE		HOUSING COLOR		OPTIONS	
	INDEMR16	6	6 Volt	15	15 watts	W	White	SDT	Self-Diagnostics
		12	12 Volt	36	36 watts	В	Black	CW	Cold Weather ¹
				54	54 watts			TP	Tamper-proof

LED NEMA4X/NSF Remote Head

STANDARD

OPTIONAL











ILLUMINATION

 Two fully adjustable, ultra bright 3.3 watt high performance MR-16 base LED lamp heads for optimized center-to-center spacing.

ELECTRICAL

 Powered from low voltage 6V/12V DC power source with low voltage wiring (not provided).

MOUNTING

- Universal knockout pattern on back provided with gasket for watertight seal for back mount.
- Distane of maximum run is determined by system voltage, wire gauge and total maximum wattage on the run
- Suitable for wall or ceiling mount.

HOUSING

- Housing is reinforced polycarbonate construction in white or black finish.
- Corrosion-resistant enclosure with one piece, high-impact resistant, UV stabilized polycarbonate lens and molded gasket with stainless steel screws.
- · Knockout's provided for conduit feed applications.

OPTIONS

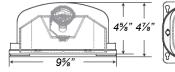
 TP: Tamper-proof hardware helps discourage unauthorized access to the unit.

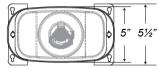


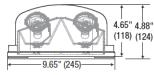
WARRANTY / LISTING

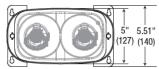
- Five year warranty.
- UL listed with approved Best Lighting Products.
- IP66 rated for Ingress protection.
- NEMA4X rated.
- Meets UL924, NFPA 101 Life Safety Code, NEC, OSHA, Local and State Codes.
- UL certified for use in food service operations.

DIMENSIONS









Sample Part Number: INDRHLED161B

FIXTURE COMPATIBILITY CHART

Reference individual unit equipment specification sheets for remote load capacity availability.

EZXTEU-RC*	LEDCXTEU-RC*	CXTEU-RC*	
CEU-RC	CKXTEURC	LEDR5HO*	
E-1-RC	R-16HO* RMR-16-65/1		
TFX-2	DXR	CADXR	
NYDXR	LEDCADXR	LEDSDXR627	
RMLEDCXTE-RC*	RMCLPU-RC*	INDEMR16	
CLPU-RC*	R-5HO*	LEDTFX-2	
CAR	CWLEZXTE-RC	INDCWLEZXTE	

^{*} SDT versions of the fixtures are not compatible with the INDRHLED16 remote heads

MODEL		HEADS	но	USING COLOR	OPTIONS		
INDRHLED16	1 2	Single Twin	W B	White Black	TP	Tamper-Proof	

BATTERIES

americanlite.

Rechargeable Sealed Lead Acid Batteries

STANDARD



ILLUMINATION

- Lighting equipment
- Communications and electrical equipment
- Emergency lighting equipment
- Fire alarm & security systems

FEATURES

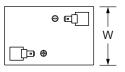
- Valve-regulated and safe to discharge in any position
- Completely sealed construction requires no special handling when shipping via surface or air
- Impact-resistant ABS housing
- Will last up to 5 Years in standby applications and 200 to 1,000 cycles in cyclic applications depending on depth of discharge
- Available in a variety of sizes and amp ratings
- Provides reliable power output in a variety of applications, resulting in greater efficiency and improved ability to recover from deep discharge
- · Cycle or Standby use
- Low resistance safety feature makes the batteries easy to recharge & maximizes energy output
- Standard F1 or F2 "fl at lugs" type terminal



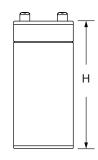
WARRANTY / LISTING

Batteries are pro-rated warranted for 5 years.

DIMENSIONS







MODEL	NOMINAL VOLTAGE	NOMINAL CURRENT	LENGTH (L)	HEIGHT (H)	WIDTH (W)	WEIGHT
BL645 BL670 BL6100 BL6120	6V 6V 6V	4.5 Amp-Hr 7.0 Amp-Hr 10.0 Amp-Hr 12.0 Amp-Hr	2-3/4" 5-15/16" 5-7/8" 5-7/8"	3-15/16" 3-11/16" 3-11/8" 3-11/16"	1-13/16" 1-3/4" 1-15/16" 1-15/16"	1.6 lbs. 2.4 lbs. 3.4 lbs. 4.0 lbs.

LED Retrofit Kits

STANDARD







HARD WIRE RETROFIT KIT

ILLUMINATION

- Kits easily convert incandescent exit signs to energy efficient LED EXIT signs.
- Ultra bright, long life Red LED.

ELECTRICAL

Hard wire:

- Dual 120/277 voltage.
- Energy usage of 2.8W per kit.

Screw-in:

- 120 voltage only.
- Energy usage of 2.8W per kit.

	INCANDESCENT	GREEN LED KIT	RED LED KIT					
EXIT Energy Use	30W (15W lamp x 2)	1.4W (0.7W LED's x 2)	2.8W (1.4W LED's x 2)					
"ON" Hours / Year	8760	8760	8760					
Price / Kilowatt Hour	\$ 0.09	\$ 0.09	\$ 0.09					
Energy Usage / Year	262,800 Watts	12,264 Watts	24,528 Watts					
Annual Cost	\$ 23.65	\$ 1.10	\$ 2.21					
Watt Savings / Year		250,536	238,272					
Annual Savings		\$ 22.55	\$ 21.44					
Example based on 9¢/KWhr								

ORDERING INFORMATION

MODEL KIT RFXTE-3 Red Screw-in Kit

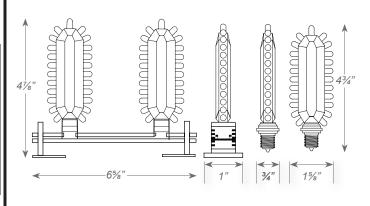
MOUNTING

- Hard wire kits come complete with mounting bracket and double-sided tape for easy installation.
- Screw-in kits are supplied with socket adapters for installation in signs with bayonet, intermediate or candelabra bases.

WARRANTY / LISTING

- Five year warranty.
- Meets UL924, NFPA 101 Life Safety Code, NEC, OSHA, Local and State Code.

DIMENSIONS



Sample Part Number: RFXTE-3

RH16LED

<u>americanlite</u>.

Indoor High Performance MR16 LED Remote Head



ILLUMINATION

- Long lasting, efficient ultra bright white LED lamp heads.
- Adjustable 3.3W lamp heads increase center-to-center spacing.

ELECTRICAL

 Powered from low voltage power source with low voltage wiring (not provided).

MOUNTING

- Universal mounting base plate included with mounting hardware.
- Distance of maximum run is determined by system voltage, wire gauge and total maximum wattage on the run.
- Suitable for wall or ceiling mount.

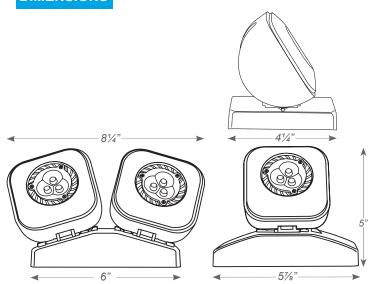
HOUSING

 Injection-molded, engineering grade, 5VA flame retardant, high-impact resistant, thermoplastic in white or black finish.

WARRANTY / LISTING

- Five year warranty.
- Meets UL924, NFPA 101 Life Safety Code, NEC, OSHA, Local and State Codes.

DIMENSIONS



FIXTURE COMPATIBILITY

Reference individual unit equipment specification sheets for remote load capacity availability.

LIGHTING MODEL TYPE								
LEDTFX-2	TFX-2	EZXTE-RC						
LEDCADXR	R-16-HO	NYDXR	CLPU-RC					
RMR-16-65/125	DXR	CXTEU-RC	CALEDCXTE					
	LEDCXTEU-RC	LEDR5-HO						

ORDERING INFORMATION

Sample Part Number: RH16LED-1-MV

MODEL	No	o. of HEADS	со	LOR	VOLTAGE		
RH16LED	1 2	Single Head Double Head	Blank B	White Black	MV	For use with 3.6V, 6V, 9.6V or 12V batteries	

Indoor LED Remote Head



ILLUMINATION

- · Long lasting, efficient, ultra bright white LED lamp heads.
- High performance chrome-plated metallized reflector and plastic lens with 8 or 12 LED's in each lamp head for optimal light distribution.
- Adjustable LED lamp heads increases center-to-center spacing.

ELECTRICAL

 Powered from low voltage power source with low voltage wiring (not provided).

MOUNTING

- Universal mounting base plate included with mounting hardware.
- Distance of maximum run is determined by system voltage, wire gauge and total maximum wattage on the run.
- · Suitable for wall or ceiling mount.

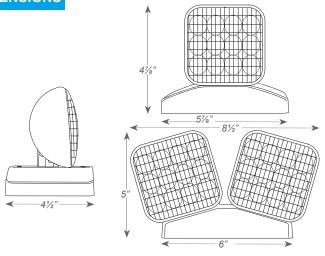
HOUSING

 Injection-molded, engineering grade, 5VA flame retardant, high-impact resistant, thermoplastic in white or black finish.

WARRANTY / LISTING

- Five year warranty.
- Meets UL924, NFPA 101 Life Safety Code, NEC, OSHA, Local and State Codes.

DIMENSIONS



FIXTURE COMPATIBILITY CHART

Reference individual unit equipment specification sheets for remote load capacity availability.

MODEL TYPE	3.6V	9.6V	MV
LEDCXTEU-RC		Х	Х
CLPU-RC		Χ	Х
CKXTEU-RC	Х		Х
LEDR-5HO	Х		Х
LEDTFX-2		Χ	Х
E-1-RC	Х		Χ
CEU-RC	Х		Χ

Sample Part Number: RHLED-1-9.6

ORDERING INFORMATION

MODEL	I	No. of HEADS	OPTIONS VOL		VOLTAGE	COLOR		LAMP TYPE 1		
RHLED) 1	Single Head	Blank	For Standard non-self- diagnostic fixtures	3.6V	For use with 3.6V batteries	Blank	White	Blank	8 LEDs 1W
	2	Double Head	SDT	For use with fixtures with a self-diagnostic option	9.6V	For use with 9.6V batteries	В	Black	HL	12 LEDs 1.5W
					MV	For use with 3.6V, 6V, 9.6V & 12V batteries				

Notes

^{1.} Wattage rating stated per head.

Outdoor LED Remote Head



Thermoplastic

ILLUMINATION

- Long lasting, efficient, ultra bright white LED lamp heads.
- High performance chrome-plated metallized reflector and glass lens with 8 or 12 LED's in each lamp head for optimal liaht distribution.
- Adjustable LED lamp heads increases center-to-center spacing.

ELECTRICAL

Powered from low voltage power source with low voltage wiring (not provided).

MOUNTING

- Universal mounting base mounts to single-gang switch box.
- Distance of maximum run is determined by system voltage, wire gauge and total maximum wattage on the run.
- Suitable for wall or ceiling mount.

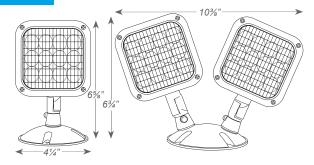
HOUSING

- Available in both engineering grade, high-impact resistant thermoplastic or premium grade die-cast aluminum housing.
- Sealed and gasketed in standard gray or optional black finish.

WARRANTY / LISTING

- Five year warranty.
- Meets UL924, NFPA 101 Life Safety Code, NEC, OSHA, Local and State Codes.

DIMENSIONS



FIXTURE COMPATIBILITY CHART

Reference individual unit equipment specification sheets for remote load capacity availability.

MODEL TYPE	3.6V	9.6V	MV
LEDCXTEU-RC		Х	Х
CLPU-RC		Х	Х
CKXTEU-RC	Х		Х
LEDR-5HO	Х		Х
LEDTFX-2		Х	Х
E-1-RC	X		Х
CEU-RC	X		Х

ORDERING INFORMATION

Sample Part Number: RHLED-1-WP-9.6

MODEL		No. of HEADS	OPTIONS		HOUSING			VOLTAGE	COL	OR.	L	AMP TYPE 1
RHLED	1	Single Head	Blank	For standard non-self- diagnostic fixtures	PWP	Thermoplastic	3.6V	For use with 3.6V batteries	Blank	Gray	Blank	8 LEDs 1W
	2	Double Head	SDT	For use with fixtures with a self-diagnostic option	WP	Die-cast	9.6V	For use with 9.6V batteries	В	Black	HL	12 LEDs 1.5W
							MV	For use with 3.6V, 6V, 9.6V & 12V batteries				

^{1.} Wattage rating stated per head.

Indoor Round Incandescent Remote Head



ILLUMINATION

- Smooth chrome-plated metallized reflector with plastic lens for optimal light distribution.
- Adjustable lamp heads with 6V and 12V wedge base incandescent lamps provide increased center-to-center spacing.

ELECTRICAL

 Powered from low voltage power source with low voltage wiring (not provided).

MOUNTING

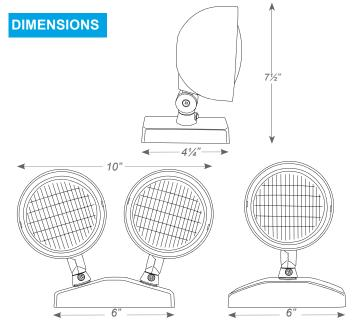
- Universal mounting base plate included with mounting hardware.
- Distance of maximum run is determined by system voltage, wire gauge and total maximum wattage on the run.
- Suitable for wall or ceiling mount.

HOUSING

Injection-molded, engineering grade, 5VA flame retardant, high-impact resistant, thermoplastic in white or black finish.

WARRANTY / LISTING

Five year warranty.



FIXTURE COMPATIBILITY

Reference individual unit equipment specification sheets for remote load capacity availability.

MODEL TYPE	6V	12V
NYDXR-50		Χ
RMR-16-65	Χ	
RMR-16-125		Χ
R-5HO	Χ	
R-16-HO	Χ	
DXR-65/610	Χ	
LEDCADXR	Χ	

MODEL TYPE	6V	12V
TFX-2	Χ	
NYDXR-27	Χ	
EZXTE-RC	Х	
CXTE-RC	Χ	
DXR-125/1210		Χ
CALEDCXTE	Х	

ORDERING INFORMATION

Sample Part Number: RHR-1-6V5.4W

	MODEL	No. of HEADS		COLOR			VOLTAGE	WATTAGE 1	
	RHR	1	Single Head	Blank	White	6V	For use with 6V batteries	5.4W ²	
1 Motto no votico otata d novela a d		4	Double Head	В	Black	12V	For use with 12V batteries	7.2W	
¹ Wattage rating stated per head.								9. <i>0W</i>	
² Available in 6V units only.								12.0W	

Remote Test Switch



APPLICATION

 RTS provides remote testing capability for SPS miniinverter, unit equipment and exit signs. Not compatible with emergency ballasts.

ELECTRICAL

- Field selectable 120 voltage or 277 voltage.
- Power "ON" LED indicator light and push-to-test switch for mandated code compliance testing.

MOUNTING

- Remote Test Switch can be mounted to any standard switch box.
- Suitable for wall or ceiling mount.

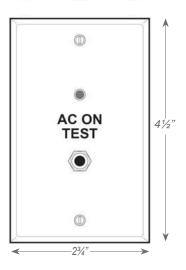
CONSTRUCTION

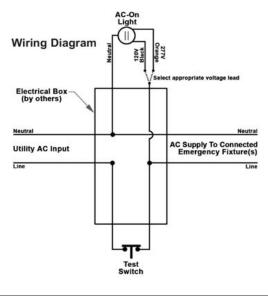
• Injection-molded, engineering grade, V-0 flame retardant mounting plate in white finish.

WARRANTY / LISTING

- Five year warranty.
- Meets UL924, NFPA 101 Life Safety Code, NEC, OSHA, Local and State Codes.

DIMENSIONS





ORDERING INFORMATION

MODEL

RTS

Sample Part Number: RTS

Indoor Incandescent Steel Remote Heads



ILLUMINATION

- Long lasting, efficient, wedge base incandescent or bi-pin halogen lamps.
- High performance chrome-plated metallized reflector and glass lens for optimal light distribution.
- Adjustable 6V or 12V lamp heads increase center-to-center spacing.

ELECTRICAL

 Powered from low voltage power source with low voltage wiring (not provided).

MOUNTING

- Universal mounting base mounts to single-gang switch box.
- Distance of maximum run is determined by system voltage, wire gauge and total maximum wattage on the run.
- Suitable for wall or ceiling mount.

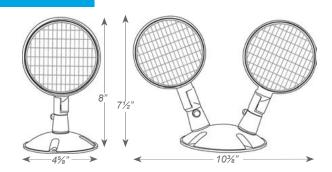
HOUSING

Durable 20-gauge steel in white or black finish.

WARRANTY / LISTING

- Five year warranty.
- Meets UL924, NFPA 101 Life Safety Code, NEC, OSHA, Local and State Codes.

DIMENSIONS



FIXTURE COMPATIBILITY CHART

Reference individual unit equipment specification sheets for remote load capacity availability.

MODEL TYPE	6V	12V
NYDXR-50		Χ
RMR-16-65	Χ	
RMR-16-125		Χ
R-5HO	Χ	
R-16-HO	Χ	
DXR-65/610	Χ	
LEDCADXR	Χ	

MODEL TYPE	6V	12V
TFX-2	Χ	
NYDXR-27	Χ	
EZXTE-RC	Χ	
CXTE-RC	Χ	
DXR-125/1210		Χ
CALEDCXTE	Χ	

ORDERING INFORMATION

Sample Part Number: SRH-1-12V-12W

	MODEL	No. of HEADS		COLOR		VOLTAGE		WATTAGE ¹	LAMP TYPE	
	SRH	1	Single Head	Blank	White	6V	For use with 6V batteries	5.4W	Blank	Wedge-base incandescent
Notes:		2	Double Head	В	Black	12V	For use with 12V batteries	7.2W	BPH ²	Bi-Pin Halogen
Wattage rating stated per hea	ad.							9.0W		
2. Available in 12W only.								12W		34

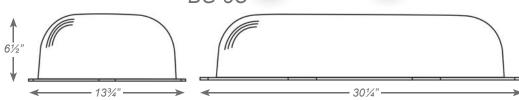
Vandal Shields

americanlite.

HOUSING MOUNTING

- High-impact resistant polycarbonate material.
- Mounting hardware provided for easy installation in the field.





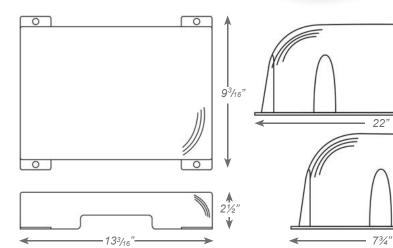


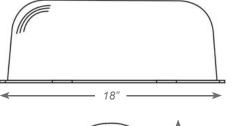
BGR-1

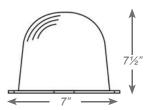


PCS-1





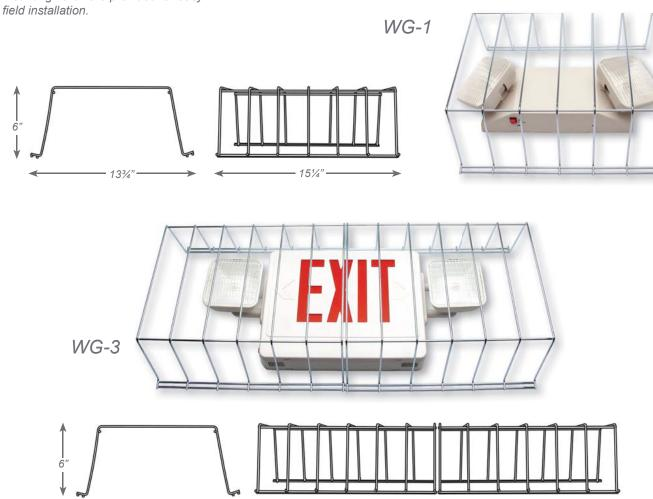




MODEL	USE WITH	DIMENSIONS
PCS-1	CLPU, EZRXTE, EZTXTE, EZXTE, KXTE, KZXTE, SLXTU, SXTE,	2½"x 9-3/16"x 13 ³ / ₁₆ "
BG-1	CA26S10, CKXTE, CLPU, DBEL, DXR, ELXTE, EZRXTE, EZTXTE, EZXTE, EZXTE-RC, KXTE, KZXTE, LEDCXTE, LEDTFX-2, NYELXTE, NYKXTE, NYXTE, PLELRXTE, SLXTU, SXTE, TFX-2, WLEZXTE, WLXTE	7¾"x 22"x 15"
BGR-1	R-1, R-2, R-16, R-16-HO, R5HO, RMR-16, RMR-16-WP, LEDR-2, LEDR-5HO, LEDR1	7½" x 18" x 7"
BG-3C	CXTE	13¾" x 30¼" x 6½"

WIRE GUARD

- Durable 9-guage steel construction.
- Mounting hardware provided for easy field installation.



ORDERING INFORMATION

- 13¾"

MODEL	USE WITH	DIMENSIONS
WG-1	CA26S10, CKXTE, CLPU, DBEL, EZRXTE, EZXTE, EZXTE-RC, PLELRXTE, KXTE, LEDR-1, LEDR-	13¾" x 15¼" x 6"
	2, LEDR-5HO, LEDTFX-2, NYXTE, PAR-1, R-1, R-2, R-16, R-16-HO, RMR-16, RMR16-WP, SLXTU,	
	SXTE, WLEZXTE, WLXTE	
WG-3	CXTE, DXR, LEDCXTE, NYELXTE, NYKXTE	13¾" x 30%" x 6"

- 30%"-



Warranty

Americanlite_® is pleased to provide a 5 year limited warranty covering the fixtures in this catalogue. Americanlite_® warrants that the fixtures comply with Americanlite_®'s published specifications and are free from defects in materials and workmanship.

All our equipment is CE, TUV, FCC or UL approved and manufactured with approved components. Americanlite® reserves the right to change or improve the design or components of any of its products due to parts availability or changes in standards, without assuming any obligation to modify any product previously manufactured and without notice. All equipment is tested and inspected before shipment.

This warranty is void if the product is operated outside of its normal operating conditions. The foregoing warranty does not apply to failures caused by acts of God or as a result of any abuse, misuse, abnormal use, or use in violation of any applicable standard, code or instructions for use in installations, including, but not limited to, those contained in the Standards for the International Electrotechnical Commission. Americanlite reserves and has the right to examine failed fixture to determine the cause of failure, excessive lumen depreciation and patterns of usage.